



Network LCA - cooperation tools addressing Circular Economy

Session 1 in Joint Workshop: Circular Economy of EV Batteries

24.5.2018

Marja Myllysilta, Sami Majaniemi,

(grant number PA15060).

Reino Ruusu (VTT); Marko Luukkainen (Semantum)

This work has been supported by the Strategic Research Council at the Academy of Finland, project

CloseLoop (grant number 303452) www.closeloop.fi and EIT Raw Materials, project Modelling Factory



Session agenda

- Methodology and network LCA concept
- Demonstration and hands-on exercise
 - Data collection
 - Results computation and inspection
 - Local data experiments
- Feedback and discussion
- Future work







There exist various methods for sustainability and life cycle assessment

LIFE CYCLE ASSESSMENT (ISO 14040/44) CARBON FOOTPRINT (ISO14067) SCREENING LCA - NEW TECHNOLOGIES

ECO-EFFICIENCY ASSESSMENT (ISO 14045)

WATER FOOTPRINT (ISO 14046)

HANDPRINT (NEW METHOD)

VALUE STREAM MAPPING

LIFE CYCLE COSTING

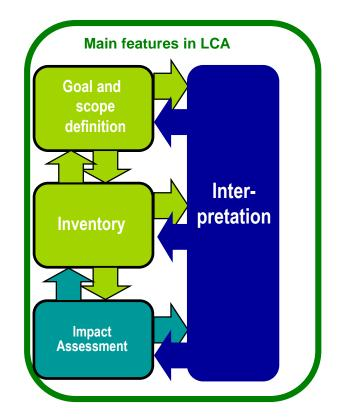
MODELLING AND SIMULATION



Methodological background



- Assessment of potential environmental impacts, e.g. climate change, throughout product's life cycle.
- Based on ISO standards 14040 and 14044
- Ideally all the life cycle stages and related emissions, energy, wastes and materials will be taken into account.
- The final decision on the level of detail depends on the purpose of the study, e.g. non-public preliminary screening of new technology vs. public comparative assertion on product already on market (critical review required)
- Data collection is the most crucial part of the assessment.







Life cycle assessment requires various types of input data

- Specific data represents the product or process under assessment collected from the actual producer or network operator.
- Average data represents generic product or process, exists already e.g. the life cycle inventory databases.

- Unit process data (UPR)
 represents one single operation in
 a network.
- Aggregated life cycle inventory (LCI) data is packed data from multiple operations in which the single operations' impact cannot be distinguished.





Commercially and publicly available LCA software tools and databases

<u>Tools</u>

- SULCA
- GaBi
- SimaPRO
- OpenLCA
- Umberto

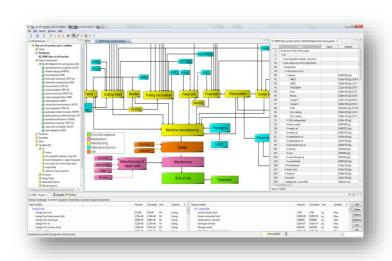
Data sources

- ecoinvent
- ELCD (ILCD database)
- PlasticsEurope
- worldsteel
- EAA European Aluminium Association
- ...





LCA software tool SULCA 5.0



- The network LCA has been developed on top of SULCA. SULCA is an LCA software developed and maintained by VTT.
- Interacts with Life cycle inventory databases (such as ecoinvent) and impact assessment methods.
- VTT conducts LCA calculations and training workshops with SULCA tools.

Life cycle modelling

Data collection

Calculation and impact assessment

Analysis and interpretation of results







Common challenges related to data collection

- Resource required vs. benefits received.
- Confidentiality e.g. the production recipes.
- The common unwillingness of data providers to reveal their data performance indicators.
- Lack of common terminology between various operators.



Network LCA tool- background

- Circular economy requires tools which facilitate collaboration between various value chain partners
- The network LCA tool has been developed in the EIT Raw Materials project Modelling Factory
- The network can be built inside an organization or from various network actors from different organizations

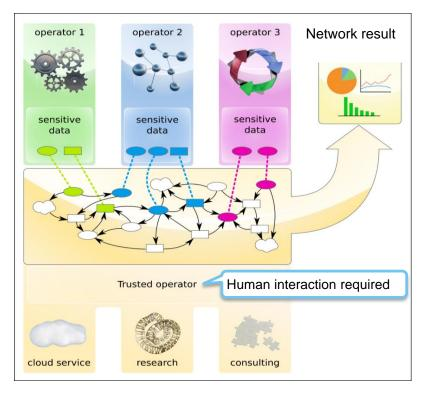






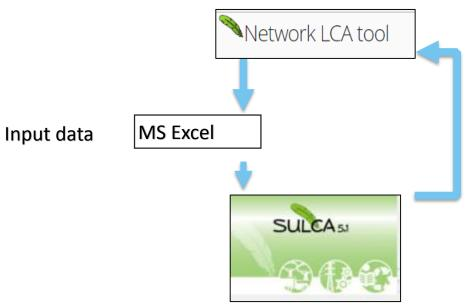
Network LCA tool- concept

- Network LCA is tool for LCA data collection, data analysis and sharing the LCA results inside the network.
- Operators inside the network feed own process data via web browser without software installations.
- Trusted operator assigns the data and result view rights only to the selected operators.
- Operator can inspect independently how the changes to their local data affects the network level results.





Network LCA - software interactions



Nomenclature LCA model (SULCA-format)



Agenda

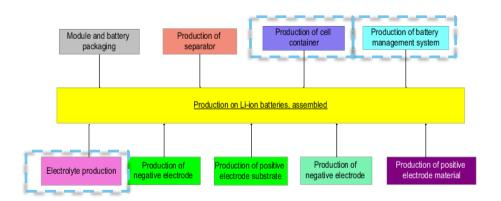
- Methodology and concept
- Demonstration
 - Data collection
 - Results computation and inspection
 - Local data experiments
- Feedback and discussion
- Future work







Demonstration's top-level flowsheet: cradle-to-gate model of Li-Battery



- Functional unit: 1 kg Li-ion Battery
- Type of battery : Nickel-Cobalt-Manganese
- Aside snapshot from the mode Top-level view. The demonstrated sublevels are circulated.
- The core data for the model is generic and public (Majeau-Bettez et al 2011).
- The Life cycle inventory data e.g. electricity production is from ecoinvent database: https://www.ecoinvent.org/



Demonstration's groupwork – introduction of 3 groups

- First group represent the Administrator (Trusted operator) and company producing Battery management system. Responsible for LCA data collection. Requests missing data entries from two companies. Trusted operator sees all operators' data and has access to LCA software.
- Second group represents Electrolyte company. Administrator grants access rights to the main level results and to Electrolyte (sub-) level data.
- Third group represents Cell container company. Administrator grants access rights to the main level results and to Cell container (sub-) level data.





Demonstration's groupwork

- Let's start working in groups
- Network LCA short link to join the demo session 1

https://bit.ly/2rYsgbg





Feedback

- Let's take a moment to fill in the form
- Your feedback is highly appreciated

	s: Please mark with (X) your field(s) of expert	isc
attery technology:	_	
ecycling:	_	
nvironmental:		
ioftware:		
roduct development:	_	
Research:	_	
Other, please specify		
Criterion	and your work (1-10):	network LCA tool (1-10):
Criterion	a. Importance of the criterion for you	b. Your impression of the
	and your work (1-10): 1 = not at all important 10 = extremely important	network LCA tool (1-10): 1 = totally disagree 10 = totally agree
Easy to use	10 - excientely important	10 = totally agree
Usefulness of functions		
Fast enough		
Visually pleasant to use		
Data safety		
Enables teamwork		
Enables computing individual and network lev footprints by all users	el	
) your preferred option (pick either one or the able as a [] cloud service/ [] intranet install to a development ideas regarding the netwo	lation





Summary

- Network LCA tool enables
 - ✓ Possibility to work through web-browser without software installations
 - ✓ LCA data collection with possibility to use pre-defined variable and unit lists → combatibility with the specific LCA model's nomenclature
 - Management of input data collection form versions
 - Publishing selected parts of LCA results, input data and model to the network members
 - Running data experiments individual and network level footprint assessment
- The current development version is cloud-based but can be transferred to intranet service





Future work

- Utilizing LCA results in Friday's session in electric vehicle economy level models
- Network LCA consortium continues network LCA tool development work.
 If interested in development and testing network LCA, please contact sami.majaniemi@vtt.fi

VTT is currently starting LCA data collection on Li-batteries



